#### The OEE measure - will it blend?

#### Simon Hickinbotham

University of York, Heslington, York YO1 5DD, UK email:sjh518@york.ac.uk

July, 2015

1 minute about each:

- Motivation
- O Design
- Application 1
- Application 2
- Concultions

# Motivation

# Explaining the analogy

#### https://www.youtube.com/watch?v=5MMmLQlrBws



- measuring activity in ALife systems is like blending consumer electronics.
- Yes you get a comparision, but the comparision isn't telling you what you want to know.
- Need this be the case?
- Is this an area we should be working on?

- In chemical systems, it is sometimes impossible to figure out what's going on.
- Not so in software systems here the problem is handling 'complete knowledge'
- Particularly so with large-scale simulations
- An EA measure should help us to detect these things

- We start from scratch too often in ALife
- We don't compare systems rigorously
- We can't improve systems without measuring them
- All of these arguments require a measure.



Hickinbotham (sjh518@york.ac.uk)

July, 2015 8 / 1

- We want a *numeric* measure not simply graphical
- Based solely on population data which will then be widely applicable
- We don't want to distinguish between intrinsic or extrinsic fitness

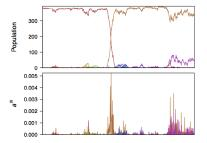
We need to measure the activity of the system. We use the QNN measure, which we've used to analyse mutation rates in tierra previously:

The activity of species *i* at timestep *t* is:

$$a_t^i = \begin{cases} \left( p_t^i - e_t^i \right)^2 & \text{if } e_t^i < p_t^i \\ 0 & \text{otherwise} \end{cases}$$

The total non-neutral activity  $A_Q$  of the simulation is the sum of each species activity at each timestep:

$$A_Q = \sum_i \sum_{t=0}^T a_t^i$$



# Example I: Tierra

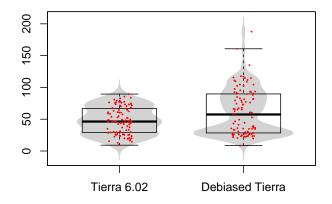
Hickinbotham (sjh518@york.ac.uk)

Will it blend?

July, 2015 11 / 1

- Tierra is an *emulation* of life not a *simulation*.
- Biases are features that influence the evolution of the system in 'unplanned' ways:
  - Reaper bias: 'double hit' for 'correct' behaviour
  - Substitution bias: 'guided mutation'
  - Length bias: 'tuned mutation'
  - Zero-address bias: 'undocumented niche'

QNN Activity values for 100 trials per two configurations:

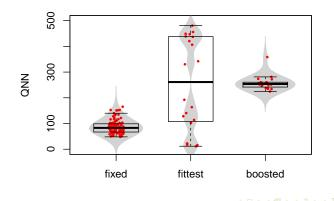


<sup>(</sup>Note the different scaling of the y-axis)

# Example II: Stringmol

### Conservation of Matter in AutChems

- Fixed: equal 'concentrations' of each opcode
- Fittest: evolved, variable concentrations of each opcode
- Boosted: As fittest, but with increased concs. of the scarce opcodes



# Conclusion

- QNN is a useful measure for comparing systems and improving designs
- Useful for finding examples of 'activity' in large datasets
- Should not be used in isolation we need more measures OEE is multi-objective
- The potential to be used as a 'meta-evolver' for OEE

#### The OEE measure - will it blend?

#### Simon Hickinbotham

University of York, Heslington, York YO1 5DD, UK email:sjh518@york.ac.uk

July, 2015